NATIONAL HEALTH INSURANCE COMPANY

Outline of Medicare Supplement Plans A, F, High Deductible F, G, N

This chart shows the benefit included in each of the standard Medicare supplement plans. Some plans may not be available. Only applicants' first eligible for Medicare before 2020 may purchase Plans C, F, and high deductible F.

Note: A \checkmark means 100% of the benefit is paid.

		Plans Available to All Applicants				elig before on	2020			
Benefits	A♦	В	D	G ♦ 1	K	L	М	N♦	С	F ♦1
Medicare Part A coinsurance and hospital coverage (up to an additional 365 days after Medicare benefits are used up)	~	V	V	V	~	~	~	~	~	✓
Medicare Part B coinsurance or Copayment	~	\checkmark	~	~	50%	75%	~	✓ copays apply ³	~	~
Blood (first three pints)	\checkmark	\checkmark	\checkmark	\checkmark	50%	75%	✓	\checkmark	\checkmark	\checkmark
Part A hospice care coinsurance or copayment	~	\checkmark	~	~	50%	75%	~	\checkmark	~	✓
Skilled nursing facility coinsurance			~	~	50%	75%	~	~	~	~
Medicare Part A deductible		\checkmark	\checkmark	~	50%	75%	50%	\checkmark	✓	\checkmark
Medicare Part B deductible									\checkmark	\checkmark
MedicarePartBexcess charges				~						~
Foreign travel emergency (up to plan limits)			~	~			~	~	~	~
Out-of-pocket limit in 2023 ²					6940 ²	3470 ²				

¹ Plans F and G also have a high deductible option which require first paying a plan deductible of \$2700 before the plan begins to pay. Once the plan deductible is met, the plan pays 100% of covered services for the rest of the calendar year. High deductible plan G does not cover the Medicare Part B deductible. However, high deductible plans F and G count your payment of the Medicare Part B deductible toward meeting the plan deductible.

² Plans K and L pay 100% of covered services for the rest of the calendar year once you meet the out-ofpocket yearly limit.

³ Plan N pays 100% of the Part B coinsurance, except for a co-payment of up to \$20 for some office visits and up to a \$50 co-payment for emergency room visits that do not result in an inpatient admission.

Plans currently being offered by National Health Insurance Company

NATIONAL HEALTH INSURANCE COMPANY Medicare Supplement Policy 2010 Standardized Plan A Attained Age Premium Rates Rates Effective Upon Approval

Attained	Fema	ale	Mal	e
Age	Preferred	Standard	Preferred	Standard
0-64	129.76	155.61	146.66	175.81
65	129.76	155.61	146.66	175.81
66	129.76	155.61	146.66	175.81
67	129.76	155.61	146.66	175.81
68	129.76	155.61	146.66	175.81
69	133.82	160.42	151.19	181.21
70	137.99	165.45	155.94	186.95
71	142.17	170.49	160.68	192.58
72	146.45	175.53	165.43	198.32
73	150.84	180.80	170.40	204.29
74	155.34	186.18	175.47	210.36
75	159.95	191.79	180.76	216.67
76	164.78	197.51	186.15	223.20
77	169.72	203.47	191.76	229.95
78	174.77	209.54	197.48	236.70
79	180.04	215.83	203.42	243.91
80	185.42	222.25	209.46	251.11
81	191.02	229.00	215.83	258.76
82	196.73	235.87	222.30	266.53
83	202.44	242.74	228.78	274.30
84	208.14	249.50	235.15	281.95
85	213.74	256.25	241.51	289.49
86	219.34	263.01	247.88	297.14
87	224.83	269.54	254.03	304.57
88	230.43	276.29	260.40	312.23
89	236.14	283.05	266.76	319.77
90	242.07	290.15	273.45	327.87
91	248.10	297.47	280.36	336.09
92	254.36	304.92	287.38	344.53
93	260.73	312.59	294.61	353.20
94	267.21	320.37	301.94	361.98
95	273.90	328.39	309.50	371.09
96	280.71	336.52	317.16	380.21
97	287.73	344.99	325.15	389.78
98	294.98	353.69	333.35	399.68
99+	302.34	362.51	341.66	409.59

Open Enrollment or Guaranteed Issue: Select the lowest available rate based on age

Underwritten: Determine Underwriting Class based on Tobacco, HT/WT, and Preferred Select Medical Question See UW Guide for detailed instructions

Rate Calculator

Monthly Rate

A - Monthly Rate (use table above)

B - Area Factor (see area factors below)

C - Input Household Discount (1.0 if not applicable, 0.93 if discount applies)

F - Calculate Monthly Rate (rounded to the nearest penny)

Quarterly, Semi-Annual, or Annual Rate

G - Input Modal Factor (Quarterly - multiply by 3, Semi-Annual - multiply by 6, Annual - multiply by 12)

H - Calculate Final Modal Billing Rate (rounded to the nearest penny)



The rates above do not include a one time \$25 policy fee.

Area Factors:

Oregon Zip Codes

Area 1: see rate area sheet for zip codes Area 2: see rate area sheet for zip codes



Factor

1.480

NATIONAL HEALTH INSURANCE COMPANY Medicare Supplement Policy 2010 Standardized Plan F Attained Age Premium Rates Rates Effective Upon Approval

Attained	Fem	ale	Mal	e
Age	Preferred	Standard	Preferred	Standard
0-64	163.61	196.14	184.85	221.62
65	163.61	196.14	184.85	221.62
66	163.61	196.14	184.85	221.62
67	163.61	196.14	184.85	221.62
68	163.61	196.14	184.85	221.62
69	168.65	202.15	190.52	228.39
70	173.89	208.50	196.50	235.60
71	179.13	214.73	202.38	242.59
72	184.48	221.19	208.46	249.90
73	190.04	227.86	214.75	257.43
74	195.71	234.64	221.14	265.17
75	201.58	241.64	227.74	273.02
76	207.66	248.97	234.65	281.30
77	213.85	256.41	241.66	289.69
78	220.25	264.07	248.88	298.40
79	226.85	271.94	256.30	307.21
80	233.67	280.15	264.03	316.57
81	240.70	288.57	271.97	326.03
82	247.94	297.21	280.11	335.82
83	255.17	305.96	288.36	345.71
84	262.30	314.49	296.40	355.39
85	269.44	323.03	304.44	364.96
86	276.46	331.45	312.38	374.53
87	283.38	339.76	320.22	383.88
88	290.52	348.30	328.26	393.56
89	297.75	356.94	336.41	403.34
90	305.20	365.91	344.86	413.45
91	312.86	375.10	353.52	423.78
92	320.72	384.50	362.38	434.42
93	328.69	394.02	371.35	445.17
94	336.87	403.87	380.63	456.36
95	345.26	413.93	390.12	467.65
96	353.86	424.21	399.81	479.26
97	362.67	434.82	409.81	491.30
98	371.69	445.65	420.02	503.56
99+	381.03	456.81	430.53	516.14

Open Enrollment or Guaranteed Issue: Select the lowest available rate based on age

Underwritten: Determine Underwriting Class based on Tobacco, HT/WT, and Preferred Select Medical Question See UW Guide for detailed instructions

Rate Calculator

Monthly Rate

A - Monthly Rate (use table above)

B - Area Factor (see area factors below)

C - Input Household Discount (1.0 if not applicable, 0.93 if discount applies)

F - Calculate Monthly Rate (rounded to the nearest penny)

Quarterly, Semi-Annual, or Annual Rate

G - Input Modal Factor (Quarterly - multiply by 3, Semi-Annual - multiply by 6, Annual - multiply by 12)

H - Calculate Final Modal Billing Rate (rounded to the nearest penny)

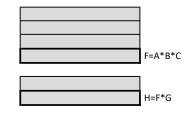


The rates above do not include a one time \$25 policy fee.

Area Factors:

Oregon Zip Codes

Area 1: see rate area sheet for zip codes Area 2: see rate area sheet for zip codes



Factor

1.480

NATIONAL HEALTH INSURANCE COMPANY Medicare Supplement Policy 2010 Standardized Plan High F Attained Age Premium Rates Rates Effective Upon Approval

Attained	Fen	nale	M	ale
Age	Preferred	Standard	Preferred	Standard
0-64	48.86	58.55	55.18	66.14
65	48.86	58.55	55.18	66.14
66	48.86	58.55	55.18	66.14
67	48.86	58.55	55.18	66.14
68	48.86	58.55	55.18	66.14
69	50.38	60.44	56.97	68.32
70	51.89	62.23	58.65	70.28
71	53.41	64.02	60.34	72.35
72	55.02	65.92	62.13	74.53
73	56.64	67.92	64.01	76.70
74	58.36	69.92	65.90	78.98
75	60.07	72.02	67.88	81.36
76	61.89	74.24	69.97	83.84
77	63.71	76.34	71.95	86.22
78	65.62	78.66	74.13	88.92
79	67.64	81.08	76.42	91.61
80	69.66	83.50	78.70	94.30
81	71.78	86.03	81.08	97.20
82	73.90	88.56	83.46	100.10
83	76.02	91.19	85.94	102.99
84	78.14	93.72	88.33	105.89
85	80.26	96.24	90.71	108.79
86	82.38	98.77	93.09	111.58
87	84.40	101.19	95.37	114.38
88	86.52	103.72	97.75	117.17
89	88.64	106.25	100.14	120.07
90	90.86	108.88	102.62	123.07
91	93.19	111.72	105.30	126.28
92	95.51	114.46	107.88	129.28
93	97.93	117.41	110.66	132.70
94	100.35	120.36	113.43	136.01
95	102.88	123.31	116.21	139.32
96	105.40	126.36	119.09	142.74
97	108.03	129.52	122.07	146.36
98	110.75	132.78	125.15	149.99
99+	113.48	136.05	128.22	153.71

Open Enrollment or Guaranteed Issue: Select the lowest available rate based on age

Underwritten: Determine Underwriting Class based on Tobacco, HT/WT, and Preferred Select Medical Question See UW Guide for detailed instructions

Rate Calculator

Monthly Rate

A - Monthly Rate (use table above)

B - Area Factor (see area factors below)

C - Input Household Discount (1.0 if not applicable, 0.93 if discount applies)

F - Calculate Monthly Rate (rounded to the nearest penny)

Quarterly, Semi-Annual, or Annual Rate

G - Input Modal Factor (Quarterly - multiply by 3, Semi-Annual - multiply by 6, Annual - multiply by 12)

H - Calculate Final Modal Billing Rate (rounded to the nearest penny)



The rates above do not include a one time \$25 policy fee.

Area Factors:

Oregon Zip Codes

Area 1: see rate area sheet for zip codes Area 2: see rate area sheet for zip codes



Factor

1.480

NATIONAL HEALTH INSURANCE COMPANY Medicare Supplement Policy 2010 Standardized Plan G Attained Age Premium Rates Rates Effective Upon Approval

Attained	Fem	ale	Ma	le
Age	Preferred	Standard	Preferred	Standard
0-64	138.99	166.59	157.01	188.26
65	138.99	166.59	157.01	188.26
66	138.99	166.59	157.01	188.26
67	138.99	166.59	157.01	188.26
68	138.99	166.59	157.01	188.26
69	143.27	171.77	161.89	194.04
70	147.66	177.06	166.87	200.05
71	152.06	182.35	171.86	206.06
72	156.57	187.76	176.96	212.19
73	161.30	193.40	182.27	218.54
74	166.15	199.16	187.70	225.01
75	171.11	205.16	193.35	231.83
76	176.30	211.39	199.23	238.88
77	181.59	217.74	205.21	246.05
78	187.00	224.20	211.31	253.33
79	192.64	230.90	217.62	260.84
80	198.39	237.84	224.16	268.70
81	204.36	245.01	230.92	276.79
82	210.45	252.30	237.79	285.11
83	216.54	259.59	244.66	293.32
84	222.62	266.88	251.53	301.52
85	228.60	274.05	258.29	309.61
86	234.57	281.22	265.05	317.70
87	240.43	288.28	271.69	325.67
88	246.41	295.45	278.45	333.88
89	252.61	302.86	285.43	342.20
90	258.92	310.38	292.52	350.64
91	265.35	318.14	299.84	359.42
92	272.00	326.13	307.37	368.55
93	278.76	334.25	315.02	377.68
94	285.75	342.59	322.89	387.04
95	292.85	351.06	330.86	396.63
96	300.18	359.88	339.17	406.57
97	307.73	368.93	347.71	416.86
98	315.39	378.10	356.35	427.26
99+	323.28	387.62	365.32	438.01

Open Enrollment or Guaranteed Issue: Select the lowest available rate based on age

Underwritten: Determine Underwriting Class based on Tobacco, HT/WT, and Preferred Select Medical Question See UW Guide for detailed instructions

Rate Calculator

Monthly Rate

A - Monthly Rate (use table above)

B - Area Factor (see area factors below)

C - Input Household Discount (1.0 if not applicable, 0.93 if discount applies)

F - Calculate Monthly Rate (rounded to the nearest penny)

Quarterly, Semi-Annual, or Annual Rate

G - Input Modal Factor (Quarterly - multiply by 3, Semi-Annual - multiply by 6, Annual - multiply by 12)

H - Calculate Final Modal Billing Rate (rounded to the nearest penny)




The rates above do not include a one time \$25 policy fee.

Area Factors:

Oregon Zip Codes

Area 1: see rate area sheet for zip codes Area 2: see rate area sheet for zip codes



Factor 1.480 1.370

NATIONAL HEALTH INSURANCE COMPANY Medicare Supplement Policy 2010 Standardized Plan N Attained Age Premium Rates Rates Effective Upon Approval

Attained	Fem	ale	Ma	le
Age	Preferred	Standard	Preferred	Standard
0-64	104.03	124.68	117.51	140.92
65	104.03	124.68	117.51	140.92
66	104.03	124.68	117.51	140.92
67	104.03	124.68	117.51	140.92
68	104.03	124.68	117.51	140.92
69	107.24	128.54	121.14	145.23
70	110.54	132.50	124.88	149.74
71	113.84	136.47	128.62	154.15
72	117.24	140.54	132.45	158.76
73	120.74	144.71	136.39	163.48
74	124.34	149.09	140.52	168.51
75	128.04	153.48	144.65	173.43
76	131.84	158.07	148.97	178.56
77	135.84	162.87	153.50	183.99
78	139.95	167.77	158.12	189.53
79	144.15	172.78	162.84	195.17
80	148.45	177.99	167.75	201.12
81	152.95	183.32	172.77	207.17
82	157.55	188.84	177.98	213.33
83	162.15	194.37	183.19	219.58
84	166.66	199.80	188.31	225.74
85	171.16	205.23	193.42	231.89
86	175.56	210.44	198.34	237.74
87	179.96	215.76	203.35	243.79
88	184.46	221.19	208.46	249.94
89	189.06	226.61	213.58	256.09
90	193.76	232.25	218.89	262.45
91	198.56	238.09	224.39	269.02
92	203.57	244.04	230.00	275.79
93	208.67	250.19	235.80	282.66
94	213.87	256.35	241.60	289.63
95	219.17	262.71	247.60	296.81
96	224.67	269.39	253.89	304.40
97	230.28	276.07	260.19	311.89
98	236.08	283.06	266.78	319.78
99+	241.98	290.05	273.36	327.68

Open Enrollment or Guaranteed Issue: Select the lowest available rate based on age

Underwritten: Determine Underwriting Class based on Tobacco, HT/WT, and Preferred Select Medical Question See UW Guide for detailed instructions

Rate Calculator

Monthly Rate

A - Monthly Rate (use table above)

B - Area Factor (see area factors below)

C - Input Household Discount (1.0 if not applicable, 0.93 if discount applies)

F - Calculate Monthly Rate (rounded to the nearest penny)

Quarterly, Semi-Annual, or Annual Rate

G - Input Modal Factor (Quarterly - multiply by 3, Semi-Annual - multiply by 6, Annual - multiply by 12)

H - Calculate Final Modal Billing Rate (rounded to the nearest penny)




The rates above do not include a one time \$25 policy fee.

Area Factors:

Oregon Zip Codes

Area 1: see rate area sheet for zip codes Area 2: see rate area sheet for zip codes



Factor

1.480

PREMIUM INFORMATION

We, National Health Insurance Company, can only raise your premium if we raise the premium for all policies like yours in this State. We will not change the premiums for this policy during your first year of coverage. Thereafter your premium will increase each year based on your age at that time. No rate adjustment may be made on an individual basis. Also, your renewal premiums may change on a renewal date following the Effective Date of any change in the deductible and/or coinsurance amounts which you are required to pay under Medicare. Any such premium change will be based on the actuarial computations that we then use to determine the renewal premium.

DISCLOSURES

Use this outline to compare benefits and premiums among policies, certificates and contracts.

READ YOUR POLICY VERY CAREFULLY

This is only an outline describing your policy's most important features. The policy is your insurance contract. You must read the policy itself to understand all of the rights and duties of both you and your insurance company.

RIGHT TO RETURN POLICY

If you find that you are not satisfied with your policy, you may return it to us at: PO Box 1070, Winston-Salem, NC 27102-1070. If you send the policy back to us within 30 days after you receive it, we will treat the policy as if it had never been issued, and return all of your payments.

POLICY REPLACEMENT

If you are replacing another health insurance policy, do NOT cancel it until you have actually received your new policy and are sure you want to keep it.

NOTICE

This policy may not fully cover all of your medical costs. Neither National Health Insurance Company nor its agents are connected with Medicare. This Outline of Coverage does not give all the details of Medicare coverage. Contact your local Social Security Office or consult "The Medicare Handbook" for more details.

COMPLETE ANSWERS ARE VERY IMPORTANT

When you fill out the application for the new policy, be sure to answer truthfully and completely all questions about your medical and health history. The company may cancel your policy and refuse to pay any claims if you leave out or falsify important medical information.

Review the application carefully before you sign it. Be certain that all information has been properly recorded.

PLAN A MEDICARE (PART A) - HOSPITAL SERVICES - PER BENEFIT PERIOD

* A benefit period begins on the first day you receive service as an inpatient in a hospital and ends after you have been out of the hospital and have not received skilled care in any other facility for 60 days in a row.

SERVICES	MEDICARE PAYS	PLAN PAYS	YOU PAY
HOSPITALIZATION* Semiprivate room and board, general nursing and miscellaneous services and supplies			
First 60 days	All but \$1600	\$0	\$1600 (Part A deductible)
61st thru 90th day	All but \$400 a day	\$400 a day	\$0
91st day and after -While using 60 lifetime reserve days	All but \$800 a day	\$800 a day	\$0
Once lifetime reserve days are used:			
-Additional 365 days	\$0	100% of Medicare eligible expenses	\$0***
-Beyond the additional 365 days	\$0	\$0	All costs
SKILLED NURSING FACILITY CARE* You must meet Medicare's requirements, including having been in a hospital for at least 3 days and entered a Medicare-approved facility within 30 days after leaving the hospital			
First 20 days	All approved amounts	\$0	\$0
21st thru 100th day	All but \$200 a day	\$0	Up to \$200 a day
101st day and after	\$0	\$0	All costs
BLOOD			
First 3 pints	\$0	3 pints	\$0
Additional amounts	100%	\$0	\$0
HOSPICE CARE			
You must meet Medicare's requirements, including a doctor's certification of terminal illness	All but very limited copayment/coinsurance for outpatient drugs and inpatient respite care.	Medicare copayment/coinsurance	\$0

PLAN A (continued) MEDICARE (Part B) - MEDICAL SERVICES -PER CALENDAR YEAR

** Once you have been billed \$226 of Medicare-Approved amounts for covered services (which are noted with a double asterisk), your Part B Deductible will have been met for the calendar year.

SERVICES	MEDICARE PAYS	PLAN PAYS	YOU PAY
MEDICAL EXPENSES-IN OR OUT OF THE HOSPITAL AND OUTPATIENT TREATMENT, such as Physician's services, inpatient and outpatient medical and surgical services and supplies, physical and speech therapy, diagnostic tests, durable medical equipment,			
First \$226 of Medicare Approved Amounts **	\$0	\$0	\$226 (Part B Deductible)
Remainder of Medicare Approved Amounts	Generally 80%	Generally 20%	\$0
Part B Excess Charges (Above Medicare Approved Amounts)	\$0	\$0	All costs
BLOOD			
First 3 pints	\$0	All costs	\$0
Next \$226 of Medicare Approved Amounts**	\$0	\$0	\$226 (Part B Deductible)
Remainder of Medicare Approved Amounts	80%	20%	\$0
CLINICAL LABORATORY SERVICES -			
TESTS FOR DIAGNOSTIC SERVICES	100%	\$0	\$0
	Part A & B		
HOME HEALTH CARE MEDICARE APPROVED SERVICES			
- Medically necessary skilled care services and medical supplies	100%	\$0	\$0
- Durable medical equipment First\$226 of Medicare Approved Amounts**	\$0	\$0	\$226 (Part B Deductible)
Remainder of Medicare Approved Amounts	80%	20%	\$0

PLAN F and HIGH DEDUCTIBLE F MEDICARE (PART A) - HOSPITAL SERVICES - PER BENEFIT PERIOD

* A benefit period begins on the first day you receive service as an inpatient in a hospital and ends after you have been out of the hospital and have not received skilled care in any other facility for 60 days in a row.

SERVICES	MEDICARE PAYS	PLAN PAYS	YOU PAY
HOSPITALIZATION* Semiprivate room and board, general nursing and miscellaneous services and supplies			
First 60 days	All but \$1600	\$1600 (Part A deductible)	\$0
61st thru 90th day	All but \$400 a day	\$400 a day	\$0
91st day and after -While using 60 lifetime reserve days	All but \$800 a day	\$800 a day	\$0
Once lifetime reserve days are used:			
-Additional 365 days	\$0	100% of Medicare eligible expenses	\$0***
-Beyond the additional 365 days	\$0	\$0	All costs
SKILLED NURSING FACILITY CARE* You must meet Medicare's requirements, including having been in a hospital for at least 3 days and entered a Medicare-approved facility within 30 days after leaving the hospital			
First 20 days	All approved amounts	\$0	\$0
21st thru 100th day	All but \$200 a day	Up to \$200 a day	\$0
101st day and after	\$0	\$0	All costs
BLOOD			
First 3 pints	\$0	3 pints	\$0
Additional amounts	100%	\$0	\$0
HOSPICE CARE			
You must meet Medicare's requirements, including a doctor's certification of terminal illness	All but very limited copayment/coinsurance for outpatient drugs and inpatient respite care.	Medicare copayment/coinsurance	\$0

PLAN F and HIGH DEDUCTIBLE F (continued) MEDICARE (Part B) - MEDICAL SERVICES -PER CALENDAR YEAR

** Once you have been billed \$226 of Medicare-Approved amounts for covered services (which are noted with a double asterisk), your Part B Deductible will have been met for the calendar year.

SERVICES	MEDICARE PAYS	PLAN PAYS	YOU PAY
MEDICAL EXPENSES-IN OR OUT OF THE HOSPITAL AND OUTPATIENT TREATMENT, such as Physician's services, inpatient and outpatient medical and surgical services and supplies, physical and speech therapy, diagnostic tests, durable medical equipment,			
First \$226 of Medicare Approved Amounts **	\$0	\$226 (Part B Deductible)	\$0
Remainder of Medicare Approved Amounts	Generally 80%	Generally 20%	\$0
Part B Excess Charges (Above Medicare Approved Amounts)	\$0	100%	\$0
BLOOD			
First 3 pints	\$0	All costs	\$0
Next \$226 of Medicare Approved Amounts**	\$0	\$226 (Part B Deductible)	\$0
Remainder of Medicare Approved Amounts	80%	20%	\$0
CLINICAL LABORATORY SERVICES -			
TESTS FOR DIAGNOSTIC SERVICES	100%	\$0	\$0
	Part A & B		
HOME HEALTH CARE MEDICARE APPROVED SERVICES			
- Medically necessary skilled care services and medical supplies	100%	\$0	\$0
- Durable medical equipment First\$226 of Medicare Approved Amounts**	\$0	\$226 (Part B Deductible)	\$0
Remainder of Medicare Approved Amounts	80%	20%	\$0
Other Bei	nefits - Not Covered	by Medicare	
FOREIGN TRAVEL - NOT COVERED BY MEDICARE, Medically necessary emergency care services beginning during the first 60 days of each trip outside the USA			
First \$250 each calendar year	\$0	\$0	\$250
Remainder of Charges	\$0	80% to a lifetime maximumbenefitof \$50,000	20% and amounts over the \$50,000 lifetime maximum

PLAN G

MEDICARE (PART A) - HOSPITAL SERVICES - PER BENEFIT PERIOD

* A benefit period begins on the first day you receive service as an inpatient in a hospital and ends after you have been out of the hospital and have not received skilled care in any other facility for 60 days in a row.

** This high deductible plan pays the same benefits as Plan G after you have paid a calendar year \$2700 deductible. Benefits from the high deductible plan G will not begin until out-of-pocket expenses are \$2700. Out-of-pocket expenses for this deductible include expenses for the Medicare Part B deductible, and expenses that would ordinarily be paid by the policy. This does not include the plan's separate foreign travel emergency deductible.

SERVICES	MEDICARE PAYS	PLAN PAYS	YOU PAY
HOSPITALIZATION* Semiprivate room and board, general nursing and miscellaneous services and supplies			
First 60 days	All but \$1600	\$1600 (Part A deductible)	\$0
61st thru 90th day	All but \$400 a day	\$400 a day	\$0
91st day and after -While using 60 lifetime reserve days	All but \$800 a day	\$800 a day	\$0
Once lifetime reserve days are used:			
-Additional 365 days	\$0	100% of Medicare eligible expenses	\$0***
-Beyond the additional 365 days	\$0	\$0	All costs
SKILLED NURSING FACILITY CARE* You must meet Medicare's requirements, including having been in a hospital for at least 3 days and entered a Medicare-approved facility within 30 days after leaving the hospital			
First 20 days	All approved amounts	\$0	\$0
21st thru 100th day	All but \$200 a day	Up to \$200 a day	\$0
101st day and after	\$0	\$0	All costs
BLOOD			
First 3 pints	\$0	3 pints	\$0
Additional amounts	100%	\$0	\$0
HOSPICE CARE			
You must meet Medicare's requirements, including a doctor's certification of terminal illness	All but very limited copayment/coinsurance for outpatient drugs and inpatient respite care.	Medicare copayment/coinsurance	\$0

PLAN G (continued) MEDICARE (Part B) - MEDICAL SERVICES -PER CALENDAR YEAR

** Once you have been billed \$226 of Medicare-Approved amounts for covered services (which are noted with a double asterisk), your Part B Deductible will have been met for the calendar year.

** This high deductible plan pays the same benefits as Plan G after you have paid a calendar year \$2700 deductible. Benefits from the high deductible plan G will not begin until out-of-pocket expenses are

\$2700. Out-of-pocket expenses for this deductible include expenses for the Medicare Part B deductible, and expenses that would ordinarily be paid by the policy. This does not include the plan's separate foreign travel emergency deductible.

emergency deductible.	MEDICARE PAYS	PLAN PAYS	YOU PAY
MEDICAL EXPENSES-IN OR OUT OF THE HOSPITAL AND OUTPATIENT TREATMENT, such as Physician's services, inpatient and outpatient medical and surgical services and supplies, physical and speech therapy, diagnostic tests, durable medical equipment,			\$226 (Unless Part B
First \$226 of Medicare Approved Amounts **	\$0	\$0	Deductible has been met)
Remainder of Medicare Approved Amounts	Generally 80%	Generally 20%	\$0
Part B Excess Charges (Above Medicare Approved Amounts)	\$0	100%	\$0
BLOOD			
First 3 pints	\$0	All costs	\$0
Next \$226 of Medicare Approved Amounts**	\$0	\$0	\$226 (Unless Part B
Remainder of Medicare Approved Amounts	80%	20%	Deductible has been met) \$0
CLINICAL LABORATORY SERVICES - TESTS FOR DIAGNOSTIC SERVICES	100%	\$0	\$0
	Part A & B		
HOME HEALTH CARE MEDICARE APPROVED SERVICES			
- Medically necessary skilled care services and medical supplies	100%	\$0	\$0
- Durable medical equipment First \$226 of Medicare Approved Amounts**	\$0	\$0	\$226 (Unless Part B Deductible has been met)
Remainder of Medicare Approved Amounts	80%	20%	\$0
Other Bei	nefits - Not Covered I	by Medicare	
FOREIGN TRAVEL- NOT COVERED BY MEDICARE, Medically necessary emergency care services beginning during the first 60 days of each trip outside the USA First \$250 each calendar year Remainder of Charges	\$0 \$0	\$0 80% to a lifetime maximum benefit of \$50,000	\$250 20% and amounts over the \$50,000 lifetime maximum

PLAN N MEDICARE (PART A) - HOSPITAL SERVICES - PER BENEFIT PERIOD

* A benefit period begins on the first day you receive service as an inpatient in a hospital and ends after you have been out of the hospital and have not received skilled care in any other facility for 60 days in a row.

-			
SERVICES	MEDICARE PAYS	PLAN PAYS	YOU PAY
HOSPITALIZATION* Semiprivate room and board, general nursing and miscellaneous services and supplies			
First 60 days	All but \$1600	\$1600 (Part A deductible)	\$0
61st thru 90th day	All but \$400 a day	\$400 a day	\$0
91st day and after -While using 60 lifetime reserve days	All but \$800 a day	\$800 a day	\$0
Once lifetime reserve days are used:			
-Additional 365 days	\$0	100% of Medicare eligible expenses	\$0***
-Beyond the additional 365 days	\$0	\$0	All costs
SKILLED NURSING FACILITY CARE* You must meet Medicare's requirements, including having been in a hospital for at least 3 days and entered a Medicare-approved facility within 30 days after leaving the hospital			
First 20 days	All approved amounts	\$0	\$0
21st thru 100th day	All but \$200 a day	Up to \$200 a day	\$0
101st day and after	\$0	\$0	All costs
BLOOD			
First 3 pints	\$0	3 pints	\$0
Additional amounts	100%	\$0	\$0
HOSPICE CARE			
You must meet Medicare's requirements, including a doctor's certification of terminal illness	All but very limited copayment/coinsurance for outpatient drugs and inpatient respite care.	Medicare copayment/coinsurance	\$0

PLAN N (continued) MEDICARE (Part B) - MEDICAL SERVICES -PER CALENDAR YEAR

** Once you have been billed \$226 of Medicare-Approved amounts for covered services (which are noted with a double asterisk), your Part B Deductible will have been met for the calendar year.

double asterisk), your Part B Deductible wi	MEDICARE PAYS	PLAN PAYS	YOU PAY
MEDICAL EXPENSES-IN OR OUT OF THE HOSPITAL AND OUTPATIENT TREATMENT, such as Physician's services, inpatient and outpatient medical and surgical services and supplies, physical and speech therapy, diagnostic tests, durable medical equipment, First \$226 of Medicare Approved Amounts ** Remainder of Medicare Approved Amounts	\$0 Generally 80%	\$0 Balance, other than up to \$20 peroffice visit and up to \$50 per emergency room visit. The copayment of up to \$50 is waived if the insured is admitted to any hospital and the emergency visit is covered as a Medicare	\$226 (Part B Deductible) Up to \$20 per office visit and up to \$50 per emergency room visit. The copayment of up to \$50 is waived if the insured is admitted to ayhospital and the emergency visit is covered as a Medicare Part A
		PartAexpense	expense.
Part B Excess Charges (Above Medicare Approved Amounts)	\$0	\$0	All costs
BLOOD			
First 3 pints	\$0	All costs	\$0
Next \$226 of Medicare Approved Amounts**	\$0	\$0	\$226 (Part B Deductible)
Remainder of Medicare Approved Amounts	80%	20%	\$0
CLINICAL LABORATORY SERVICES -			
TESTS FOR DIAGNOSTIC SERVICES	100%	\$0	\$0
	Part A & B		
 HOME HEALTH CARE MEDICARE APPROVED SERVICES Medically necessary skilled care services and medical supplies Durable medical equipment First\$226 of Medicare Approved Amounts** 	100% \$0	\$0 \$0	\$0 \$226 (Part B Deductible)
Remainder of Medicare Approved Amounts	80%	20%	\$0
· ·	nefits - Not Covered	-	τ-
FOREIGN TRAVEL- NOT COVERED BY MEDICARE Medically necessary emergency care services beginning during the first 60 days of each trip outside the USA First \$250 each calendar year		\$0 80% to a lifetime	\$250 20% and amounts over
Remainder of Charges	\$0	maximum benefit of \$50,000	the \$50,000 lifetime maximum